Flow Measurement SITRANS F US Inline

Transmitter SITRANS FUS080/FUE080

RCE

SITRANS FUS080 is a transit time based transmitter designed for ultrasonic flowmetering with any sensor in the FUS inline series SONOKIT, FUS380 and FUE380 up to DN 1200.

The ultrasonic flowmeter transmitter SITRANS FUS080 comes as battery or mains powered version. The SITRANS FUS080 is designed to measure flow water applications.

The SONOKIT retrofit flowmeter series are shown from page 3/275. The standard flowmeter series SITRANS FUS380 is described from page 3/286. The type approved flowmeter series for flowmetering in energy meter custody transfer systems are named SITRANS FUE380 - see page 3/291.

Benefits

- · Battery-powered up to 6 years
- 115/230 V mains-powered with back-up battery option in case of mains power failure
- Fast measuring frequency 15 Hz/0.5 Hz (230 V AC/Battery)
- · Easy one button straight forward display
- · IrDA optical interface for local communication
- · 2-path measuring principle for optimum accuracy
- Compact or remote mounting
- · Measures on all district water qualities and water conductivities
- No pressure drop
- Long-term stability
- 2 galvanic isolated digital outputs for easy connection to a calculator (potential free)
- Bidirectional measurement, with 2 totalizers and outputs
- Dynamic range Q_i (min) : Q_s (max) up to 1:400

Application

The main application for flowmeters with the transmitter SITRANS FUS080 is measurement of water flow in district heating plants, local networks, boiler stations, substations, chiller plants, irrigations plants and other general water applications.

Design

The transmitter type SITRANS FUS080 is designed with fiberglass reinforced polyamide enclosure for remote or compact installation in normal areas. The remote versions are available with up to 30 meter distance from flowmeter to transmitter. When ordering as a compact version in the series FUS380 and FUE380 the transducer cables are pre-mounted at the sensor.

The transmitter is available in an IP67/NEMA 4X/6 enclosure and is designed for use in the flowmeters series:

- SONOKIT (1-path or 2-path)
- FUS380 (2-path)
- FUE380 (2-path)

The transmitter FUS080 is always ordered as part of a complete flowmeter system.

It can be manually ordered separately as spare part preprogrammed with the given sensor data.

Integration

The flowmeter pulse output is often used as input for an energy meter or as input for digital systems for remote reading.

SITRANS FUS380 has two pulse outputs, with functions that can be individually selected.

The settings of the transmitter, eg. flow and pulse output rate, are defined when ordering the complete flowmeter.

If the flowmeter forms part of an energy meter system for custody transfer, no further approvals are needed, except eventually local approvals on the flowmeter.

Technical specifications

Input	
Measurement	Flow by measuring the transit time difference of ultrasonic signals through ultrasonic trans- ducers in the sensor pipes. Supporting of 1-path or 2-path sensors in sizes DN 50 1200 measuring on water.
Measuring rate	
Battery mode	0.5 Hz
Mains supply	Up to 15 Hz
Back-up mode	0.5 Hz (at mains supply drop)
Flow rate	0.02 9 m/s (0.065 29.5 ft/s), bidirectional flow metering
Output	2 pulse or status outputs (A and B), individual galvanically isolated MOS relay outputs, passive mode, max. ±35 V AC/DC, max. 50 mA
Max. pulse frequency	100 Hz at Q _s (Q _{max)}
Pulse value and length	Selectable with the ordering of the flowmeter
Output A function	Pulse: forward, reverse, forward net, reverse net (preset: forward)
Output B function	Pulse: forward, reverse, forward net, reverse net (preset: forward) or alarm indication or call-up indi- cation (preset: alarm)
Pulse value A and B	0.1 l/p, 0.25 l/p, 0.5 l/p, 1 l/p, 2.5 l/p, 10 l/p, 25 l/p, 50 l/p, 100 l/p, 250 l/p, 500 l/p, 1 m ³ /p, 2.5 m ³ /p, 5 m ³ /p, 10 m ³ /p, 25 m ³ /p, 50 m ³ /p, 100 m ³ /p, 250 m ³ /p, 500 m ³ /p, 1 000 m ³ /p
Pulse length (depending on Q_{max} by DN selection)	5, 10, 20, 50, 100, 200, 500 ms (standard 5 ms)
Alarm indication	Path 1 (F1), path 2 (F2) internal, failure (F3, F4), powers supply warning or low battery indication (F5), Q _{max} overflow (F6), pulse overflow (F7, F8), internal data logger warning (F9)

Overview

Flow Measurement SITRANS F US Inline

Transmitter SITRANS FUS080/FUE080

Rated operation conditions	
Ambient conditions	
Ambient temperature	
Operation	-10 +60 °C (14 140 °F) (MID version: max. +55 °C (131 °F))
• Storage	-40 +85 °C (-40 +185 °F) (battery included)
Enclosure rating	IP67/NEMA 4X/6 to EN 60529 and DIN 40050
Electromagnetic compatibility	
Emitted interference	To EN 55011/CISPR-11
• Immunity	To EN/IEC 61326-1 (Industry)
MID approved (FUE380 series)	Environment class E2 and M1
Mechanical vibration	2 g, 1 800 Hz sinusoidal in all directions according to IEC 68-2-6
Weight of transmitter	Approx. 1.5 kg (3.3 lb)
Design	
Enclosure material	Fibre-glass reinforced polyam- ide, light gray color
Wall mounting kit	IP67/NEMA 4X/6 terminal box for the wall mounting of the transmit- ter, fiber-glass reinforced polyam- ide with stainless steel bracket, cable glands entries: 2 x 2 M20 or PG 13.5 for power supply and outputs and 2 x M20 or PG 13.5 for the sensor cables, glands (supply and outputs and double cable entries for sensor cables) are included.
Sensor cable	Coaxial cable sets for remote transmitter up to 30 m (98.4 ft) long transducer cable, 75 Ω impedance, cables sets are prepared for the connection to the sensors
Display and controls	
Display	LCD, 8 digits, additional 2 digits and symbols for status informa- tion
Resolution	Totalized information can be dis- played with 1, 2 or 3 decimals or automatic adjustment (default)
Display setting	Flow unit: Preset: m ³ /h Volume unit: Preset: m ³
Push button	One push button for menu selec- tion and display information
Communication (IrDA optical eye)	IrDA – optical communication and control interface with Modbus RTU protocol for read or write transmitter settings and data via PC and PDM tool
Power supply	
Battery	D-cell battery pack, 3.6 V LiSOCI (Lithium Thionyl Chloride, 32 Ah), replaceable, life- and working- time up to 6 years
Mains	87 265 V AC (50 60 Hz) or 87 265 V AC (50 60 Hz) with D-cell single battery backup, 2.6 V LiSOCI (Lithium Thionyl Chloride, 12.5 Ah), replaceable, life time up to 8 years
Power consumption	
Mains version	Approx. 2.5 VA

SONOKIT, FUS380, FUE380

The flow values and settings are predefined according to dimension selection.

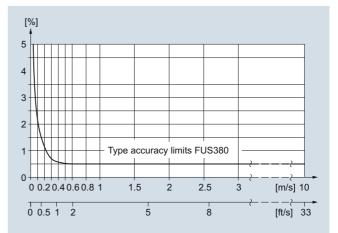
The transmitter settings are changeable by using the SW tool PDM (for FUE380 series some of the setting are only readable, restriction of the approval requirements).

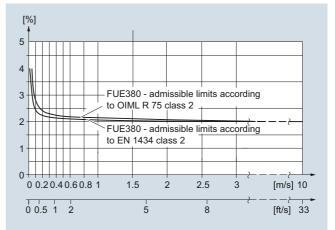
Accuracy/Error in measurement:

(at reference conditions for FUS380 and FUE380 series, SONOKIT series will differ in the accuracy)

- · Pulse output

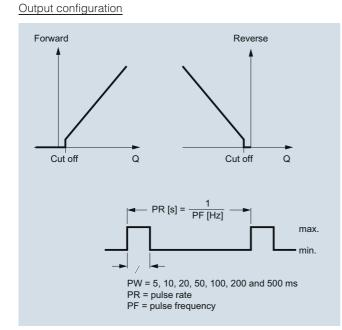
 - $\le \pm 0.5$ % of measured value at 0.5 ... 10 m/s or $\le \pm 0.25$ /V [m/s] % of measured value at flow < 0.5 m/s
- Repeatability ≤ 0.25 % of measured value at 0.5 ... 10 m/s
- Reference conditions
 - Process temperature and ambient temperature: 25 °C ±5 °C (77 °F ± 9 °F)
 - Transmitter warming-up time 30 min.
 - Installation conditions of the sensor: Upstream section $> 10 \times DN$ and downstream section > 5 DN



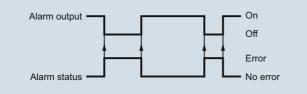


SITRANS F US Inline

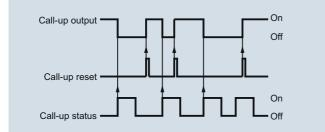
Transmitter SITRANS FUS080/FUE080



Pulse volume: output A/B configured as volume per pulse, calculated on forward/reverse or net forward/reverse flow. The volume per pulse is free scaleable (via PDM software).



Pulse output B can be used as stated above or as alarm or callup function.



Call-up: the call-up output is active until manually reset by use of PDM tool. The call-up function is activated when an alarm is activated.

Sensor coaxial cable for SONOKIT series with FUS080 Coaxial cable Standard coaxial cable (75 Ω) Ø 5.8 mm Outside diameter Ø 5.8 mm Length 15, 30 m (49.2, 98.4 ft) between sensor and transmitter Material (outside jacket) Black PE Ambient temperature -10 ... +70 °C (14 ... 158 °F)

Sensor coaxial cable for FUS380/FUE 380 series

Coaxial cable		
High temperature coaxial cable (75 Ω)	With special designed glands for connection in the sensor/trans- ducer	
Outside diameter	Ø 5.13 mm (first 0.3 m (0.98 ft) part to the transducer), Ø 5.8 mm (for remaining cable to the transmitter – black holt melt junction part between (Ø 16 mm, length 70 mm)	
Length	Up to 30 m (98.4 ft) between sensor and transmitter	
Material (outside jacket)	Brown PTFE (0.3 m (9.84 ft) part) and black PE (for remaining cable)	
Ambient temperature	-200 +200 °C (-328 +392 °F) (brown PTFE trans- ducer part) and -10 +70 °C (14 158 °F) (black PE for remaining transmit- ter cable part)	

Transmitter SITRANS FUS080/FUE080

Transmitter FUS080 operating instructions, accessories and spare parts

Operating instructions		
Description	Article No.	
for use with SONOKIT • English	A5E03059912	
integrated in FUS/FUE380 • English • German	A5E00730100 A5E00740611	

This device is shipped with a Quick Start guide and a CD containing further SITRANS F US literature.

All literature is available to download for free, in a range of languages, at www.siemens.com/processinstrumentation/documentation

Accessories

Description	Article No.	
Sun lid for FUS080 transmitter (frame and lid)	A5E02328485	SIEMENS
Brace (holder) for optical IrDA eye	A5E00695277	5
IrDA infrared interface adapter with USB for data acquisition with 1.2 m (3.9 ft) cable	FDK:087L4163	

Process Device Manager SIMATIC PDM

SIMATIC PDM

Details about the SIMATIC PDM tool can be found on page 8/9, chapter "Communication and Software"



Spare parts

A spare part transmitter can be ordered for a specific system. In the description of the following spare part transmitters the related transmitter Article No. found on the device silver front label is noted.

Spare part transmitter for FUS	5380 systems (7ME3400)
Description	Article No.	
FUS080 transmitter 3.6 V battery (no battery included, to be ordered separate) as spare part transmitter for FUS380 flow- meter series. Transmitter Article No. 7ME3450-0AA10-2AA0	A5E02729700	
FUS080 transmitter 3.6 V battery (battery included) as spare part transmitter for FUS380 flowmeter series ¹⁾ . Transmitter Article No. 7ME3450-0AA20-2AA0	A5E02729035	
FUS080 transmitter 230 V mains as spare part transmitter for FUS380 flowmeter series. Transmitter Article No. 7ME3450-0AA30-2AA0	A5E02699309	
FUS080 transmitter 230 V mains with backup-battery as spare part transmitter for FUS380 flow- meter series. Transmitter Article No. 7ME3450-0AA40-2AA0	A5E02729610	

When ordering: Inform on flowmeter Article No. and flowmeter serial no. (e.g. 7ME3400-xxxxx-xxxx-Z, XX.... and xxxxxxHxxx)

Spare part transmitter for FUE380 approved systems (7ME3410)

(only with MID approval marks, no MID verification – only a complete flowmeter can be MID-verified, i.e. sensor together with the transmitter)

Article No.	
A5E02734600	
A5E02734568	
A5E02734539	
A5E02734585	
	A5E02734600 A5E02734568 A5E02734539

When ordering: Inform on flowmeter Article No. and flowmeter serial no. (e.g. 7ME3410-xxxxx-xxxx-Z, XX.... and xxxxxxHxxx)

Spare part transmitter for SONOKIT systems (7ME3210/7ME3220)

Description	Article No.	
FUS080 transmitter 3.6V bat- tery (no battery included, to be ordered separate) as spare part transmitter for SONOKIT flowmeters. Transmitter Article No. 7ME3450-0AA10-2AA0	A5E03048726	
FUS080 transmitter 3.6V bat- tery (battery included) as spare part transmitter for SONOKIT flowmeters ¹⁾ . Transmitter Article No. 7ME3450-0AA20-2AA0	A5E03048714	
FUS080 transmitter 230V mains as spare part transmitter for SONOKIT flowmeters. Transmitter Article No. 7ME3450-0AA30-2AA0	A5E03048701	
FUS080 transmitter 230V mains with backup-battery as spare part transmitter for SONOKIT flowmeters. Transmitter Article No. 7ME3450-0AA40-2AA0	A5E03048719	

When ordering: Inform on flowmeter Article No. and flowmeter serial no. (e.g. 7ME3220-xxxx-xxxx-Z, XX.... and xxxxxxHxxx)

¹⁾ Lithium batteries are subject to special transportation regulations according to United Nations "Regulation of Dangerous Goods, UN 3090 and UN 3091". Special transport documentation is required to observe these regulations. This may influence both transport time and costs.

SITRANS F US Inline

Transmitter SITRANS FUS080/FUE080

Description	Article No.		Description	Article No.	
Sparepart FUS080 transmitter 3.6 V, incl. 3.6V dual batterie pack, USA ver- sion Transmitter Article No.: 7ME3450-0AA20-1CA0: abel. 0:	A5E03412669		Internal battery pack, one set of 2 D-cell (3.6 V 33 Ah) ¹⁾ • 1 pc. pack • 24 pcs. pack	A5E02679676 A5E02896941	Control Contro
Siemens FUS080 transmitter; Version, 0: Without connection box; Enclosure, A: IP67/NEMA 4X/6; Code A: Standard; Supply Voltage, 2: 3.6V DC battery;			Single battery back-up to main supply (13.5 Ah) ¹⁾	A5E02679923	Steed Strotts +
Ex. Approval, 0: no Ex approval; Display, 1: With display and unit label; Region version, C: USA: AcFt,CFS;			Battery cover for transmitter FUS080	A5E00694468	
Application, A: Standard FUS080 (for SITRANS Retrofit - 7ME344); Code, 0: Standard			PG 13.5 cable gland set for FUS080 power and output connection, black PA plastic, 2 pcs.	FDK:083G0228	
FUS080 transmitter for FUS880 retrofit systems, USA version, incl. wall-mounting kit, 2 transducers and 2 non 60 th	7ME3440- 0AA01-2DA4		 cables Ø 6 12 mm (0.24" 0.47") -40 +100 °C (-40 +212 °F) 		
transducers and 2 pcs. 60 ft (20 m) of cables. Label, 0: Siemens FUS080 transmitter; Diameter, OA: None; Wall Thickness, A: None; Pipe Material, 0: No Pipe; Track configuration, 1: 1-Track; Region version, 2: USA:		99	PG 13.5 cable gland set (two cable entries) for FUS080 sensor connection, black PA plastic, 2 pcs. • cables Ø 6 12 mm (0.24" 0.47") • -40 +100 °C (-40 +212 °F)	A5E00694500	
AGE,CFS; Iransmitter, D: FUS080,IP67, Battery, Remote, unit label; Iransducer coax cable, 4: 20 m with gland FUS080 transmitter for FUS080 retrofit systems,	7ME3440- 0AA03-2DA4		SITRANS FUS/FUE380 wall mounting kit for remote trans- mitter mounting, including con- nection plate (DN 50 DN 1200/2" 48")	A5E00694509	-
USA version, incl. wall-mounting kit, 4 transducers and 4 pcs. 60 ft (20 m) of cables: Label, 0:			SITRANS FUS/FUE380 termi- nal box for compact transmitter mounting, including connec- tion plate, (bronze sensors only, DN 50 DN 80/2" 3")	A5E01208138	
Siemens FUS080 transmitter; Diameter, OA: None; Wall Thickness, A: None; Pipe Material, 0: No Pipe; Track configuration, 3: 2-Track (X-Configuration);			SITRANS FUS/FUE380 termi- nal box for compact transmitter mounting, including connec- tion plate, (steel sensors only, DN 100 DN 1200/4" 48")	A5E00694660	
Region version, 2: USA: AcFt,CFS; Transmitter, D: FUS080 ,IP67, Battery, Remote,unit label; Template, A: None; Transducer coax cable, 4: 20 m with gland			FUS080 display and keypad with Siemens logo	A5E00873496	

Lithium batteries are subject to special transportation regulations according to United Nations "Regulation of Dangerous Goods, UN 3090 and UN 3091". Special transport documentation is required to observe these regulations. This may influence both transport time and costs.

Downloads for DEVICE description FUE380 http://support.automation.siemens.com/WW/view/en/23036121/133100

SITRANS F US Inline

Transmitter SITRANS FUS080/FUE080

Sensor cables for FUS380/F	UE380 flowmete	ers	Sensor cables for FUS880 r	etrofitting systen	ns (7ME3440)
Description	Article No.		Description	Article No.	
DN 50 to 80 flowmeters			Coaxial cable with trans-		
Coaxial cable for FUS080; with 0.3 m brown PTFE high temp. transducer part, max. 200 °C (392 °F) and black PVC for remaining transmitter part, max. 70 °C (158 °F); impedance 75 Ω		Ot.	ducer connection for use in FUS880 and SONO 3300 sensors; with 0.3 m brown PTFE high tem- perature transducer part, max. 200 °C (392 °F) and black PVC for the remaining transmitter		
5 m (16.4 ft) cable set (4 pcs.) for DN 50 DN 80 (2" 3") remote mounting	A5E01208092		part, max. 70 °C (158 °F); cable impedance 75 Ω. • 1 x 10 m (32.8 ft)	FDK:085L2400	
10 m (32.8 ft) cable set (4 pcs.) for DN 50 DN 80 (2" 3") remote mounting	A5E01208114		 1 x 20 m (65.6 ft) 1 x 30 m (98.4 ft) 	FDK:085L2401 FDK:085L2402	
20 m (65.6 ft) cable set (4 pcs.) for DN 50 DN 80 (2" 3") remote mounting	A5E01208117		Transducer spare part set of two transducers with gas- kets for STRANS FUS880 retrofitting systems	FDK:087H3007	99
30 m (98.4 ft) cable set (4 pcs.) for DN 50 DN 80 (2" 3") remote mounting	A5E01208121				
0.5 m (1.64 ft) cable set (4 pcs.) for DN 50 DN 80 (2" 3") for compact version of FUS380/FUE380	A5E01208126				
DN 100 to 1200 flowmeters					
Coaxial cable for FUS080; with 0.3 m brown PTFE high temp. transducer part, max. 200 °C (392 °F) and black PVC for remaining transmitter part, max. 70 °C (158 °F); impedance 75 Ω					
5 m (16.4 ft) cable set (4 pcs.) for DN 100 DN 1200 (4" 48") remote mounting	A5E00695476				
10 m (32.8 ft) cable set (4 pcs.) for DN 100 DN 1200 (4" 48") remote mounting	A5E00695479				
20 m (65.6 ft) cable set (4 pcs.) for DN 100 DN 1200 (4" 48") remote mounting	A5E00695480				
30 m (98.4 ft) cable set (4 pcs.) for DN 100 DN 1200 (4" 48") remote mounting	A5E00695483				
1 m (3.28 ft) cable set (4 pcs.) for DN 100 DN 1200 (4" 48") for compact version of FUS380/FUE380	A5E00695486				
Sensor cables for SONOKIT		=US080			
Description	Article No.				
15 m (49.2 ft) cable set (2 pcs.) remote mounting with SONOKIT flowmeters	A5E02478541	\bigwedge			

30 m (98.4 ft) cable set (2 pcs.) remote mounting with SONOKIT flowmeters

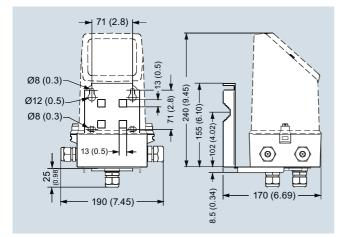


Flow Measurement SITRANS F US Inline

Transmitter SITRANS FUS080/FUE080

Dimensional drawings

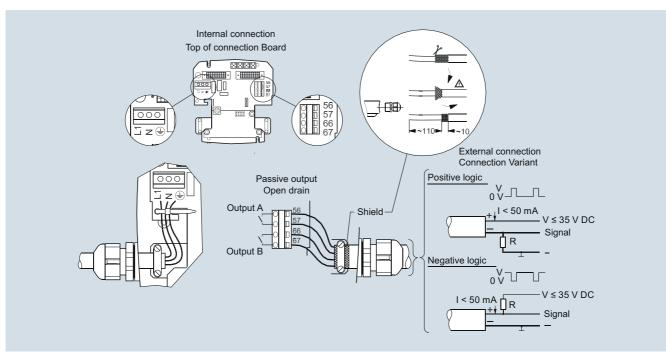
FUS080 transmitter IP67/NEMA 4X/6, wall mounting and compact mounting



Transmitter wall mounted, dimensions in mm (inch)

Schematics

Transmitter compact mounted, dimensions in mm (inch)



Electrical connection of SITRANS FUS080